

Voltage selector switch with fuseholder, 6 stages, step switch, panel mounting



See below:

Approvals and Compliances

Description

- Voltage Selector , with fuseholder , 6 stages
- Step switch
- For 5 x 20 mm fuse-links
- Solder terminals

_		_			
0	6	ĺΟ	2	es	

We recommend for new applications the type SWP Last order date: 31.12.2016

Ratings	IEC: 6.3 A / 250 VAC; 50 Hz			
	UL: 6.3 A / 250 VAC; 60 Hz			
	CSA: 10 A / 250 VAC; 60 Hz			
Mounting	Panel mount from front side			
Attachment	Screw-on mounting			
Terminal	Solder			
Number of Stages	6			
Lifetime	300 operating cycles (without load)			
Degree of Protection	IP 40			
Shock-Safe Category	PC2			
Protection Class	Suitable for appliances with protection			
	class II acc. to IEC 61140			
Allowable Operation Tempe-	-40 °C to 70 °C			
rature				
Climatic Category	25/85/21 acc. to IEC 60068-1			
Material: Socket	Thermoplastic, black, UL 94V-0			
Weight	20.4 g			

Solderability	350°C / 2 sec acc. to IEC 60068-2-20,
	Test Ta, method 2
Resistance to Soldering Heat	350°C / 10 sec acc. to IEC 60068-2-20,
	Test Tb, method 2
Insulation Resistance	> 10'000MΩ (500VDC; 1min)
Contact Resistance	< 10 mΩ at 20 mV
Dielectric Strength	> 2kVAC between L-N
	> 4kVAC between L/N-PE
	(1 min; 50Hz)
Clearance and Creepage Di-	> 3mm
stance	> 8mm between L/N-PE
Resistance to Vibration	acc. to IEC 60068-2-6, test Fc

Approvals and Compliances

Detailed information on product approvals, code requirements, usage instructions and detailed test conditions can be looked up in Details about Approvals

SCHURTER products are designed for use in industrial environments. They have approvals from independent testing bodies according to national and international standards. Products with specific characteristics and requirements such as required in the automotive sector according to IATF 16949, medical technology according to ISO 134485 or in the aerospace industry can be offered exclusively with customer-specific, individual agreements by SCHURTER.

Approvals

The approval mark is used by the testing authorities to certify compliance with the safety requirements placed on electronic products. Approval Reference Type: SWK

Approval Logo	Certificates	Certification Body	Description
N °	UL Approvals	UL	UL File Number: E72661
®	CSA Approvals	CSA	CSA Certification Record: LR45945
S	SEMKO Approvals	SEMKO	Svenska Elektriska Materielkontrollanstalten



Product standards

Product standards that are referenced

Organization Design Standard Description

Designed according to UL 508 Industrial control equipment

Designed according to CSA C22.2 no. 55 Fuseholder general requirements

Application standards

Application standards where the product can be used

Organization Design Standard Description

Designed for applications acc. IEC/UL 60950 IEC 60950-1 includes the basic requirements for the safety of information technology equipment.

Compliances

The product complies with following Guide Lines

Identification Details Initiator Description

CE declaration of conformity

SCHURTER AG

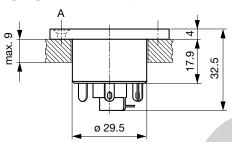
The CE marking declares that the product complies with the applicable requirements laid down in the harmonisation of Community legislation on

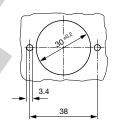
its affixing in accordance with EU Regulation 765/2008.

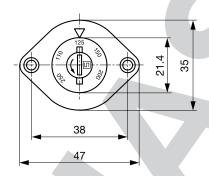
REACH REACH SCHURTER AG On 1 June 2007, Regulation (EC) No 1907/2006 on the Registration, Evaluation, Authorization and Restriction of Chemicals 1 (abbreviated as

"REACH") entered into force.



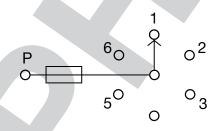






A) Hole for M3

Diagrams



All Variants

	Letterings					Order Number
Stage 1	Stage 2	Stage 3	Stage 4	Stage 5	Stage 6	
110	125	150	200	220	250	0033.1500

Availability for all products can be searched real-time:https://www.schurter.com/en/Stock-Check/Stock-Check-SCHURTER



50 Pcs

